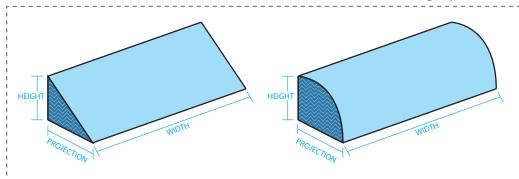
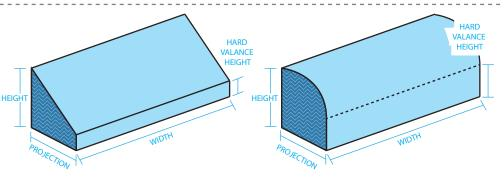
AWNING SIZING GUIDE

Awnings come in many different styles as seen on the following page. Most styles have the additional hard and soft valance options and these are specified according to the diagram below. A traditional awning is pictured on the left and a barrel awning is pictured on the right. We communicate using 'for feet and "for inches. Examples are below.



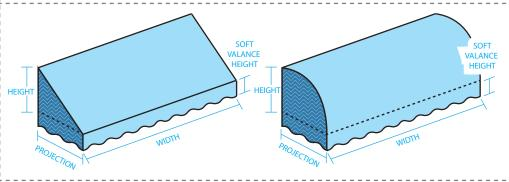
AWNING

Width x Height x Projection Ex. 10'6"W x 3'0" H x 3'6"P



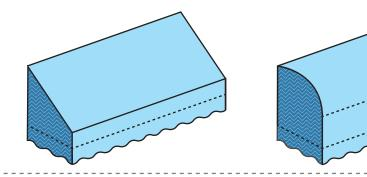
AWNING w/ HARD VALANCE

Width x Height x Projection x Hard Valance Height Ex. 10'6"W x 3'0" H x 3'6"P x 6" HV



AWNING w/SOFT VALANCE

Width x Height x Projection x Soft Valance Height Ex. 10'6"W x 3'0" H x 3'6"P x 6" SV

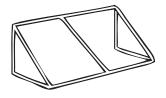


AWNING w/ BOTH VALANCES

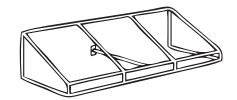
Width x Height x Projection x Hard + Soft Valance Heights Ex. $10'6"W \times 3'0"H \times 3'6"P \times 6"HV + 6"SV$

AWNING STYLES GUIDE Awnings come in many different styles. Most styles have the additional hard and soft valance options and these are specified according to the diagram on the previous page.

Traditional



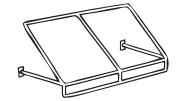
Traditional with hard valance



Traditional without sides



Traditional without sides and hard valance



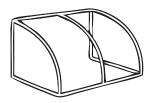
Dome



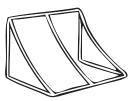
Elongated Dome



Barrel

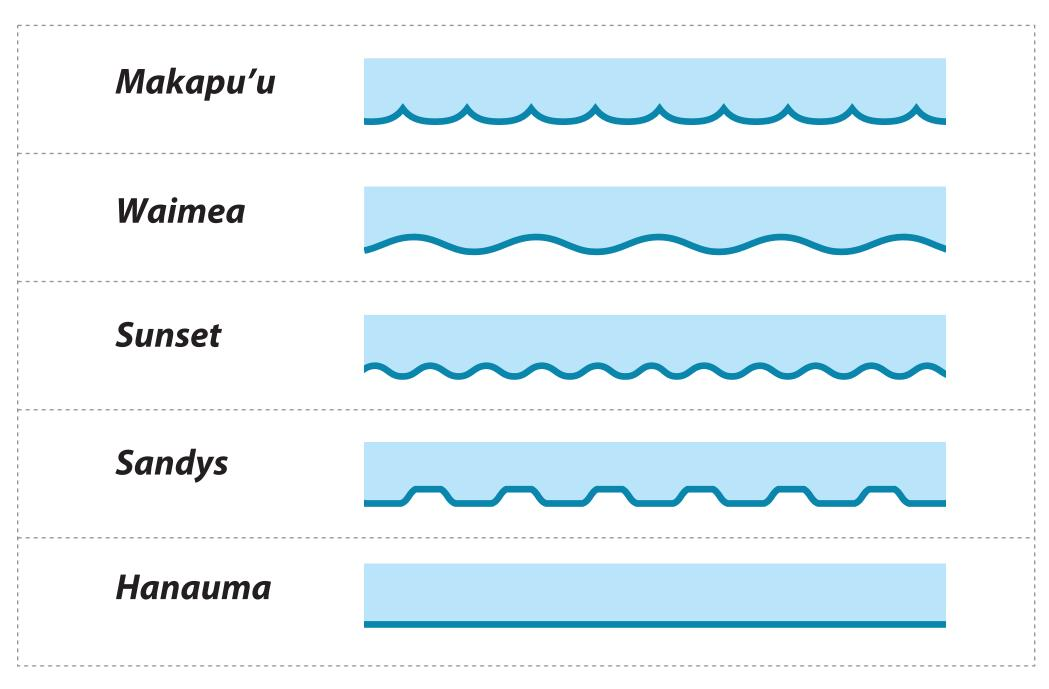


Concave





Valances come in these styles and have a decorative finishing strip called binding. 6" - 8" is the standard size but custom sizes are available.



Binding

Fabric